

अखिल भारतीय आयुर्विज्ञान संस्थान, जोधपुर

All India Institute of Medical Sciences, Jodhpur

अनुसंधान अनुभाग **Research Section**

Res/Prop/01/2022-AIIMS.JDH

Dated: 26 /04/2022

Subject: Purchase of Trans-Blot® TurboTM Transfer System for the Extramural Research Project at

Research Section, AIIMS, Jodhpur on proprietary basis - Inviting comments thereon.

The Institute is in the purchase of Trans-Blot® TurboTM Transfer System for Extramural Research

Project at Research Section, AIIMS, Jodhpur from M/s Bio-Rad Laboratories Pvt. Ltd., USA on proprietary

basis. The proposal submitted by M/s Genetix Biotech Asia Pvt. Ltd., New Delhi and PAC certification by

user are attached.

The above documents are being uploaded for open information to submit subjection, comments, if

any from any manufacturer regarding proprietary nature of the equipment within 21 days of issue giving

reference Res/Prop/01/2022-AIIMS.JDH. The comments should be received by office of Dean

(Research), Research Section at AIIMS, Jodhpur on or before 16/05/2022 upto 03:00 PM failing which it

will be presumed that any other vendor is having no comment to offer and case will be decided on merits.

Dean (Research)

Enclosed: Related documents enclosed.

Page 1 of 1

GENETIX BIOTECH ASIA PVT. LTD.

, New Delhi-110015, INDIA

Website:www.genetixbiotech.com E-mail:info@genetixbiotech.com Phone- 011- 4502 7000

Special Price Sales Quotation

All India Institute of Medical Sciences Jodhpur The Dean AllMS Jodhpur Basni Industrial Area Phase-2,

Jodhpur - 342005

KIND ATTENTION

08AAAGA0038H1ZY

Customer GSTIN No: Company's GSTIN No. Company's TIN No.

07AABCG4572B1ZY 07300252410

Company's PAN No.

AABCG4572B

Doc No.	181110
Date	08-March-2022
Customer No.	E.mail dt.7.3.22
Valid Date	06-July-2022
Dispatch Through	
Destination	
Payment Term	Against Delivery
Delivery	3-4 Weeks
Warranty	5 years

Place of Supply 08-Rajasthan

S. No.	Product Code	Product Description	Qty.	UOM	Unit Rate (INR)	Vendor Name	Taxable Value	IGST	
								Rate	Amount
1	1704150	Trans-Blot® Turbo™ Transfer System	1	no	295,238.10	Bio-Rad Laboratories (India) Pvt Ltd		IGST 5	
		HSN # 90272000 Group - Instruments & Equip.							
2	1704270	TBT RTA Transfer Kit, NitroMini	1	no	0.00	Bio-Rad Laboratories (India) Pvt Ltd	0.00	IGST 5	0.00
		HSN # 39211900 Group - Chromatography							

Remarks/Special Instructions	Total Before Tax
GST@5% will be applicable against the DSIR Certificate and End Use declaration only. In the absence of required documents GST will be charge as actual.	TOTAL IGST TAX
	~
	Others
	Grand Total INR

Amount (In Words)

INR. Three Lakhs Ten Thousand rupees and One paise only

Purchase Order & Draft in Favour of:-

Genetix Biotech Asia (P) Limited 71/1 First Floor, Najafgarn Road, New Delhi : - 110015

Ph: 011-45027000 (Direct) Ph: 011-45027000 (Board) E-mail:- info@genetixbiotecn.com For Further Assistance:-

Genetix Biotech Asia Pvt Ltd. 71/1 First Floor Shiva Ji Marg New Delhi-110015 Website:www.genetixbiotech.com E-mail:info@genelixbiotech.com

Phone- 011- 4502 7000, Fax- 011- 2541 9631

CIN: U24239DL2001PTC112768

AN ISO 9001:2008 Certified Company.
"No Credit of Special Additional Customs Duty (SAD) is Admissible"
SUBJECT TO DELHI JURISDICTION

Registerted office: C-88 Ground Floor. Krift Nazr. New Delhi-110015, Ph. 41424816, 251122146, Fax- 2546737
Branch Office: Unit No 316-319, Third Floor Wing A. kanara Business Center. Ghalkonar (East) Mumbai-400075, Telefax-022-25006834, 25003897
866-Raiali Nazar, Ind Stage. IV Main A Block Alanalor-es-Sool (Phone 98-044-227-18efax-082-257513)
2nd Floor, Thakker House, Plot No.39, Survey No.502, 503, Vijayi Puri Colony Kapra, Hyderabd-500062 Phone # 040-20080148 Telefax # 040-40161304, 42024367

When what



Bio-Rad Laboratories (India) Private Limited (A wholly owned subsidary

EMAAR Digital Greens, 9th Floor, Tower A. Sector-61, Golf course extension, Gurugram -122102

Tal : (91)-124-4029300 Email: sales.india@bio-rad.com

Tech Support: 1800-103-1224, 09873177477

www.hin-rad.com

GST No.: 06AAACB3202A1ZR

Registered Office: Plot No. 1270 Basement, Lal Dora, Village Kapashera, Opposite Fun-Food Village, New Delhi - 110037. Tel: 91-11-25065913 CIN No.: - U3210+DL1996PTC078494, GST No.: 07AAACB3202A1ZP

ISO 9001-2015

Ref No. BRI/LSG/N/105/2022

To. The Director, AHMS,

Date: March 10, 2022

Basni Industrial Area Phase-2, Jodhpur - 342005.

Sub. : Authorization Letter

Ref Quote No. 181110, DT: 8 March 2022

Dear Sir.

We, M/s. Bio-Rad Laboratories (India) Pvt. Ltd., office at Bio-Rad Laboratories (India) Pvt. Ltd., EMAAR Digital Greens, 9th Floor, Tower A- Sector 61, Golf Course Extension, Gurgaon-122 102, Haryana, India, are the 100% subsidiary of M/s. Bio-Rad Laboratories Inc., 1000 Alfred Noble Drive, Hercules CA 94547 USA.

We hereby confirm that M/s. Genetix Biotech Asia Pvt. Ltd., 71/1, First Floor, Shivaji Marg, New Delhi - 110015, India is our authorized distributor. They are authorized to submit quote, negotiate, accept order, supply material and accept payment on behalf of us for the Bio-Rad make products under LSG product category.

For any further assistance, you may contact Bala Krishan -Account Manager - LSG on 9953667552, email id bala_krishan@bio-rad.com, for above enquiry.

Thanking you and assuring you of our best possible services and attention always.

Thanks & Best Regards,

For Bio-Rad Laboratories India Pvt. Ltd.

DocuSigned by:

Rony Banerjee

-BCADC16C51D1489...

Rony Banerjee Head Life Sciences-India DocuSigned by:

34B51B3866834EF... Amit Gaur

Accounting Manager

vikers who agal

Gans



Bio-Rad Laboratories, Inc. Life Science Group 2000 Affred Nobel Drive Hercules, California 94547 Phone: 510-741-1000 Fax: 510-741-5800

PROPRIETARY CERTIFICATE

This is to certify that *Trans-Blot® Turbo™ Transfer System p/n 170-4150* is a product of Bio-Rad Laboratories, Inc., 1000 Alfred Nobel Drive, Hercules, California 94547 USA, which is covered by the following US patents and related applications owned by Bio-Rad Laboratories, and foreign equivalents thereto:

- U.S. Patent No. 8,075,755 (Polymeric Sorbent Sheets for Western Blotting), Issued 13 Dec 2011, Expires 16 Nov 2029
- U.S. Patent No. 8,444,839 (Polymeric Sorbent Sheets for Western Blotting), Issued 21 May 2013, Expires 13 Dec 2027
- U.S. Patent No. 8,192,601 (Electroblotting System), Issued 05 Jun 2012, Expires 03 Jan 2031
- U.S. Patent No. 8,715,476 (Instrument for independent electrotransfer in multiple cassettes), Issued 06 May 2014, Expires 08 Dec 2030
- U.S. Patent No. 8,357,278 (Electrobiotting Cassette with Integrated Electrical Contacts and Rotary Locking Mechanism), Issued 22 Jan 2013, Expires 30 Aug 2031

For Bio-Rad Laboratories Inc.

Datnua Gee

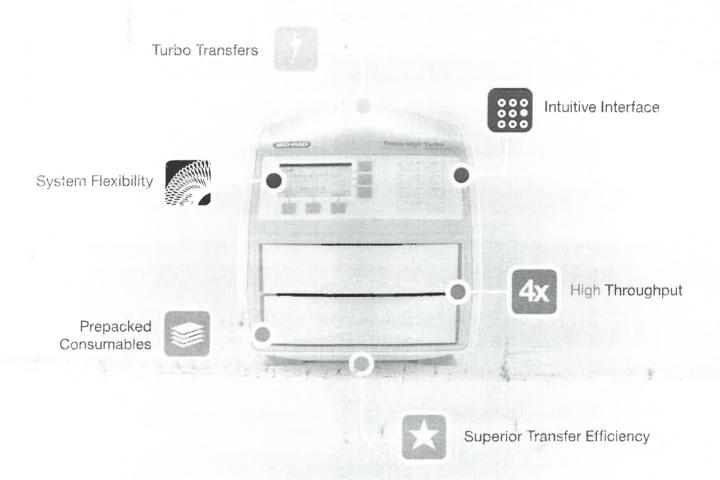
Authorized Signatory

Patricia Gee Regulatory Affairs Representative

n=1 2

Vilcain with speet

BONETIX BENEDAMO PRA LIA The Trans-Blot Turbo is a fast, efficient, and reproducible transfer system for transferring proteins from gels to membranes in as little as 3 minutes.

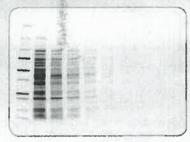




Bio-Rad introduces the Trans-Blot Turbo System — the next innovation in protein transfer. The Trans-Blot Turbo System reduces transfer protocols for gels to as little as 3 minutes while maintaining high efficiency, high throughput, and the flexibility to run turbo or traditional semi-dry protocols.



- 3-minute protocol a single Mini-PROTEAN® TGX™ Gel (for proteins with MW 5-150 kD)
 can be transferred in as little as 3 min
- 7-minute protocol up to 4 mini or 2 midi gels with mixed-molecular weight proteins
 (MW 5-150 kD) can be efficiently transferred in 7 min
- 10-minute protocol up to 4 mini cr 2 miol gels with high-molecular weight proteins (MW 25-300+ kD) can be efficiently transferred in 10 min





3 min transfer

7 min transfer

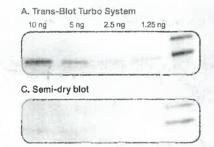
10 min transfer


Protein transferred using different protocols. E. coli lysate (6 µg) was diluted twofold. Samples were separated with Mini-PROTEAN TGX Gels, transferred with the Trans-Blot Turbo System, stained with SYPRO Ruby, and imaged on a VersaDec™ 4000 MP System. Standards in lane 1 are Precision Plus Protein™ Unstained Standards, with a top band of 250 kD.

X

Superior Transfer Efficiency

 Higher sensitivity and better transfer efficiency is seen with the Trans-Blot Turbo System in comparison to other blotting techniques. This data set demonstrates successful transfer of the 1.25 ng protein band only with the Trans-Blot Turbo System





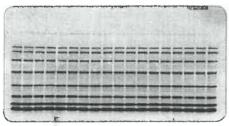
Superior transfer efficiency. Serial dilutions of transferrin were separated on a 4–20% Criterion™ TGX™ Gel and transferred using four different blotting techniques. A, Trans-Blot Turbo System (25 V for 7 min); B, tank blotting (100 V for 30 min); C, semi-dry blotting (25 V for 30 min); D, iBlot System (P3 protocol for 7 min).

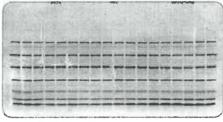



Universal Rapid Transfer

The Trans-Blot Turbo System was developed to deliver the most uniform transfer for all proteins regardless of molecular weight, post-translational modifications, or protein pl

- 6x stronger signal intensity signal intensities after the transfer were calculated to be 6x stronger with the Trans-Blot Turbo System compared to the iBlot System
- 50% decrease in CV CVs across a single blot were 50% lower with the Trans-Blot Turbo System than with the iBlot System





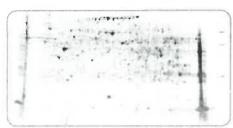


Trans-Blot Turbo System

iBlot System

Reproducibility across blot. Bio-Rad's SDS-PAGE Broad Range Standards were separated on 4–20% Criterion Gels and transferred with the Trans-Blot Turbo and iBlot Systems, both using manufacturers' recommended 7 min protocol. The nitrocellulose membranes were subsequently stained with SYPRO Ruby and imaged on a VersaDoc 4000 MP System.

 2x protein transfer — quantitation performed on equivalent 2-D gels transferred with the Trans-Blot Turbo and the iBlot Systems demonstrated twice the number of proteins transferred and detected with the Trans-Blot Turbo System







Trans-Blot Turbo System

iBlot System

Higher transfer efficiency using the Trans-Blot Turbo System. Rat liver extract was focused on Bio-Rad's ReadyStrip™ IPG Strips (11 cm, pH 5–8) and separated on an Any kD™ Criterion™ TGX™ Gel. Duplicate gels were transferred with the Trans-Blot Turbo and iBlot Systems, both using manufacturers' recommended 7 min protocol. The nitrocellulose membranes were subsequently stained with SYPRO Ruby and imaged on a VersaDoc 4000 MP System.

